



### **BESPOKE**<sup>™</sup>

CLIPPER

**ALL COAT TYPES** 

**DUAL-SPEED MOTOR** 

Powerful, smooth cutting

LONG-LASTING LITHIUM-ION BATTERY

Up to 80 minutes run time

**SOFT-TOUCH GRIP** 

Comfortable, creative control

#560087



PULSE ZR® II WILD

CLIPPER

**ALL COAT TYPES** 

**FIVE-SPEED MOTOR** 

Powerful, smooth cutting

LONG-LASTING REPLACEABLE LITHIUM-ION BATTERY

Up to 3 hours run time

#10 ceramicEDGE® BLADE

Comfortable, creative control

**DETACHABLE BLADE SYSTEM** 

Easily switch blades to meet all your grooming needs







### **EMERGE**<sup>™</sup>

CLIPPER

**ALL COAT TYPES** 

### DETACHABLE ceramicEDGE BLADE

Runs cooler, stays sharper; size 10

#### LONG-LASTING LITHIUM-ION BATTERY

Up to 1.5 hours run time

#### CONTOURED BODY WITH FINGER GROOVES

Fits comfortably in your hand while providing an ergonomic grip and finger placement.






Create fabulous grooms faster with the new eMERGE™ professional clipper. This tool was built for groomers who want high speed and power, cord/cordless flexibility and a comfortable shape to increase control and reduce hand strain. From curly to long fur, plush trims and tidy profiles, this single-speed clipper will cut through any coat. The eMERGE is designed to let your creativity flow and get you through the busiest days.

#560489 #560486

Getthrough the busiest days.

# **WIDE BLADES**





Coming Summer 2024



ANDIS

10W FINE 1/16" (1.5 mm) 561460 7FW COARSE 1/8" (3.2 mm) 561465 **5FW COVER** 1/4" (6.3 mm) **561464** 

**4FW XCOVER** 3/8" (9.5 mm) **561463** 

#### **Groom Faster & More Efficiently**

Introducing Andis ceramicEDGE Wide Blades! Our one-of-a-kind precision tooth pattern is driven by our new, 31-tooth ceramic cutter which has 16% more teeth than the leading competitors. This will ultimately feed the hair better and leave your clients with a smooth, clean finish. Andis wide blades are 36% wider than a standard blade allowing you to groom pets, livestock or equine quicker, faster and easier. These blades are compatible with all professional Andis detachable blade clippers.



ATTACHMENT COMB SET

Pair any Wide Blade with an attachment comb for ultimate cut length versatility. Achieve clean finishes with ultra-durable, stainless-steel combs that move through the coat more smoothly than plastic attachment combs.

#561475





Δ

## ULTRAEDGE®

For a dependable, long-life blade, look no further than Andis ultraEdge blades. Made from high-carbon steel to keep them sharper longer, with a chrome finish that inhibits corrosion, you have cutting solutions that will last for years.



**50SS** 1/125" (0.2mm) **64185** 



**40SS** 1/100" (0.25 mm) **64084** 



**40** 1/100" (0.25 mm) **64076** 



**30** 1/50" (0.5 mm) **64075** 



**15** 3/64" (1.2 mm) **64072** 



10 1/16" (1.5 mm) 64071



**7 SKIP TOOTH** 1/8" (3.2 mm) **72610** 



**7FC** 1/8" (3.2 mm) **72600** 



**5 SKIP TOOTH** 1/4" (6.3 mm) **72640** 



**5FC** 1/4" (6.3 mm) **72630** 



**4 SKIP TOOTH** 3/8" (9.5 mm) **72625** 



**4FC** 3/8" (9.5 mm) **72615** 



**3-3/4 SKIP TOOTH** 1/2" (13 mm) **64133** 



**3-3/4FC** 1/2" (13 mm) **64135** 



**5/8HT 64930** 5/8" (16 mm)



**3/4HT 63980**3/4" (19 mm)



**T-10 22305**1/16" (1.5 mm)



**T-84 21641**3/32" (2/4 mm)

#### CERAMICE DGE® **BLADES**

For clippers that get a workout all day long, consider Andis ceramicEdge blades. Our advanced formula ceramic cutter stays up to 75% cooler than steel and provides increased durability and a long-lasting edge.



**40SS** 1/100" (0.25 mm) 64350



40 1/100" (0.25 mm) 64265



30 1/50" (0.5 mm) 64260



10 1/16" (1.5 mm) 64315



7FC 1/8" (3.2 mm) 72605



5FC 1/4" (6.3 mm) 72635



4FC 3/8" (9.5 mm) 72620



**30FT** Includes 22T Fine-tooth Cutter 1/50" (0.5 mm) 560188



10FT Includes 22T Fine-tooth Cutter 1/16" (1.5 mm) 560192



7FT Includes 24T Fine-tooth Cutter 1/8" (3.2 mm) 560208



5FT Includes 24T Fine-tooth Cutter 1/4" (6.3 mm) 560205



4FT Includes 24T Fine-tooth Cutter 3/8" (9.5 mm) 560194



30W XFINE 1/50" (0.5 mm) 561462



10W FINE 1/16" (1.5 mm) 561460



**7FW COARSE** 1/8" (3.2 mm) 561465



**5FW COVER** 1/4" (6.3 mm) 561464



**4FW XCOVER** 3/8" (9.5 mm) 561463

# GROOMING TOOLS



**PIN BRUSH 65720** - LARGE **68560** - MEDIUN




FIRM SLICKER BRUSH 68540 - LARGE



SOFT SLICKER BRUSH



SELF-CLEANING SLICKER BRUSH 68570



**STEEL COMB 68545** - 10"



NAIL CLIPPER 68575- LARGE 65830 - SMALL

Pawfel grooms

take the right

tools!



DEMATTING RAKE 68780



FLEXIBLE RAKE COMB 65735



FINE-TOOTH
DESHEDDING RAKE
65780



STRAIGHT BLADE DESHEDDING TOOL 65765



**DESHEDDING TOOL** 65760 - LARGE 68765 - COMPACT



FLEA COMB 68770



DEMATTING TOOL 68775

### ALL-IN-ONE CARE. CLEAN. COOL. SANITIZE. LUBRICATE. PREVENT.



### STEP 1


Remove large hair fragments from the blade with a blade brush.





### DISINFECT

Use Cool Care Plus 5-in-one formula on your blades after every use and during extended clipping to cool, disinfect, lubricate, clean and prevent rust. Hold the clipper or trimmer with the blade facing towards the floor. Turn the tool on and spray the blade from 6" away. Spray both the front and back of the blade. Turn off tool and wipe off excess spray with a clean cloth.







#### STEP 3

#### **DE-GUNK YOUR CLIPPER**

Wash away hair, buildup and preservatives that accumulate on blades using this Vitamin E enriched formula. Works as a coolant, deodorizer, lubricant, cleaner and rust preventative. Turn off clipper or trimmer and pour approximately 1/8"-1/4" of Blade Care Plus into the lid or shallow pan. Dip blade only into solution for 10 seconds. Remove and wipe off excess with a clean cloth.



#### STEP 4

#### **LUBRICATE**

Use Andis Clipper Oil to lubricate and clean blades.

Blades should be oiled between every cut to maximize the performance of your tool. With the tool running, place 3 drops of oil across the teeth of the blade and 1 drop on each back rail. Turn off the clipper or trimmer and blot excess with a clean, dry cloth.



# BLADE DRIVE REPLACEMENT

If your blades don't seem to cut like they used to, or your clipper appears to drag, it's a sign you may need to replace your blade drive. Turn off clipper and snap off the detachable blade. Slide off blade drive cap. Remove screws with a Phillips screwdriver and lift out drive assembly. Insert new blade drive and reverse steps to complete.



Step-by-step videos at andis.com

# CUSTOMER SUPPORT

PHONE 1-800-558-9441

ANDIS COMPANY 1800 Renaissance Blvd. Sturtevant, WI 53177 USA

Scan to contact us:



andis.com

